









- (1) Consolidated revenues: Eur 407.6m, +17% at constant exchange rates (+18% reported)
- International market revenues: Eur 349.4m, +19% at constant exchange rates (+20% reported), representing 86% of total revenues (84% in H1 2016)
- Retail revenues: Eur 299.5m, +21% at constant exchange rates (+22% reported), representing 73% of total revenues (71% in H1 2016)
- 4 Comparable Store Sales Growth: +14%
- **EBITDA** *Adj* (\*\*): Eur 97.0m with a margin on sales of 23.8% (22.6% in H1 2016)
- **6** EBIT *Adj (\*\*)*: Eur 73.3 million with a 18.0% margin (17.0% in H1 2016)
- Net Income, Group share: Eur 41.8m, +25% compared to H1 2016, with a margin of 10.3% (9.7% in H1 2016)
- Net Cash Position: Eur 130.2m vs. Eur 105.8m as of December 2016 and a net debt position of Eur 84.9m as of June 2016

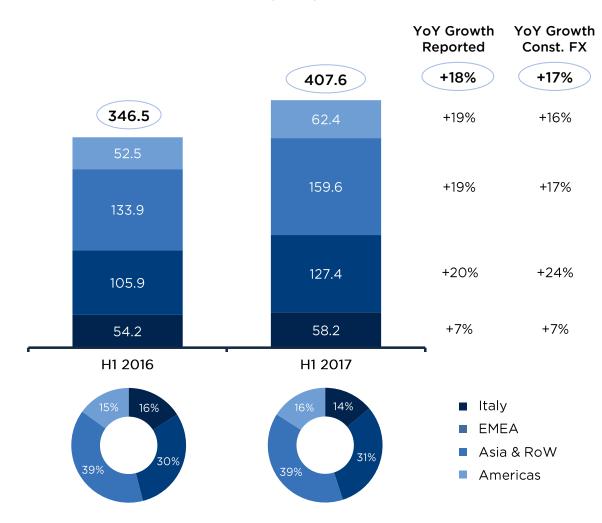
<sup>(\*)</sup> This applies to all pages: rounded figures

<sup>(\*\*)</sup> Before non-cash costs related to stock-based compensation plans



## **REVENUE BREAKDOWN BY REGION**

#### **REVENUE ANALYSIS (Eur M)**

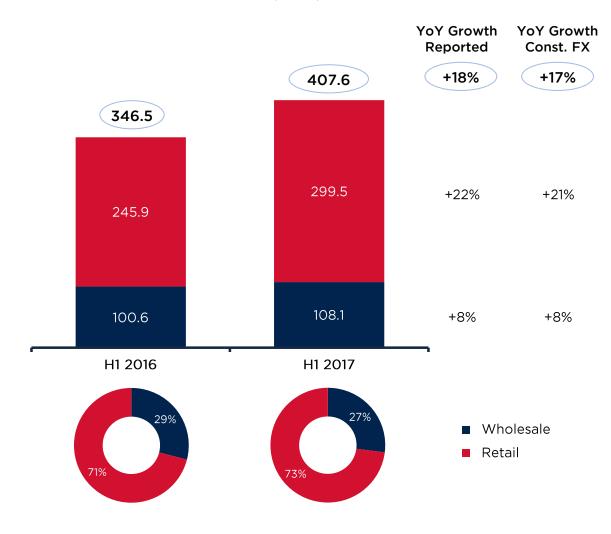


- Moncler continued to deliver double-digit revenue growth in the first half with an acceleration in the second quarter
- H1 2017 revenues rose 17% (+21% in Q2 2017)\*, with robust performances in all regions
- (+24% in H1 2017). All core markets contributed positively, the UK and France remained very strong
- Asia & RoW again grew double-digit (+17%) and accelerated in Q2, with all markets showing positive growth
- Revenue in the Americas (+16%) recorded double-digit growth in both distribution channels, notwithstanding a volatile environment
- 6 Italy achieved solid performances (+7%), driven by double-digit retail growth and a positive contribution from the wholesale channel
  - (\*) All growth rates are at constant currencies, unless otherwise stated



## REVENUE BREAKDOWN BY DISTRIBUTION CHANNEL

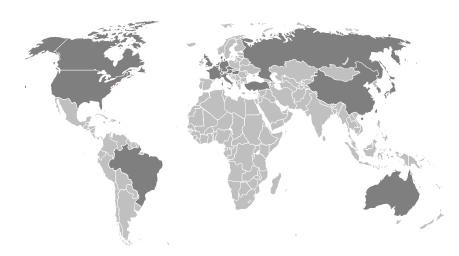
#### **REVENUE ANALYSIS (Eur M)**



- Retail revenues rose 21% in H1 2017\*, with an acceleration in Q2 2017, driven by solid organic growth and new space. SS 2017 collections have been well received in all categories, knitwear outperformed. Retail KPIs continued to strengthen
- Comp-Store Sales grew 14%. Digital largely outperformed
- Wholesale revenues grew by 8% driven by good performances particularly in the UK, Canada and in the wholesale online channel

<sup>(\*)</sup> All growth rates are at constant currencies, unless otherwise stated






	30/06/2016	31/12/2016	30/06/2017
Retail	179	190	191
ltaly	19	19	18
EMEA (excl. Italy)	54	55	55
Asia & RoW	85	93	94
Americas	21	23	24

	30/06/2016	31/12/2016	30/06/2017
Wholesale	36	42	46

- Moncler's **retail network** had 191 monobrand stores at 30 June 2017
- Some 14 net new openings expected in 2017, largely weighted toward H2, alongside several important relocations and expansions, including Milano Montenapoleone and HK Harbour City
- 3 1 wholesale mono-brand store opened in Q2 2017 (Roma Gente W). An additional 10 new SiS are expected to open before the end of the year





HONG KONG - HARBOUR CITY





# **INCOME STATEMENT**

	H1 2	2017	H1 2	016	FY 2	2016
	Eur m	%	Eur m	%	Eur m	%
Revenues	407.6	100.0%	346.5	100.0%	1,040.3	100.0%
YoY growth	+18%		+17%		+18%	
Cost of sales	(99.3)	(24.4%)	(89.7)	(25.9%)	(252.3)	(24.3%)
Gross margin	308.3	75.6%	256.8	74.1%	788.0	75.7%
Selling expenses	(154.0)	(37.8%)	(128.9)	(37.2%)	(312.4)	(30.0%)
General & Administrative expenses	(51.1)	(12.5%)	(44.1)	(12.7%)	(94.1)	(9.0%)
Advertising & Promotion	(29.9)	(7.3%)	(24.8)	(7.2%)	(68.1)	(6.6%)
EBIT ADJ	73.3	18.0%	59.0	17.0%	313.4	30.1%
Stock-based compensation*	(10.0)	(2.5%)	(5.5)	(1.6%)	(15.7)	(1.5%)
EBIT	63.3	15.5%	53.5	15.4%	297.7	28.6%
Net financial result **	(2.9)	(0.7%)	(3.5)	(1.0%)	(4.6)	(0.4%)
EBT	60.3	14.8%	50.0	14.4%	293.1	28.2%
Taxes	(18.4)	(4.5%)	(16.4)	(4.7%)	(96.8)	(9.3%)
Tax Rate	30.5%		32.8%		33.0%	
Net Income, including Non-controlling interests	41.9	10.3%	33.6	9.7%	196.3	18.9%
Non-controlling interests	(0.1)	(0.0%)	0.0	0.0%	(0.3)	(0.0%)
Net Income, Group share	41.8	10.3%	33.6	9.7%	196.0	18.8%
YoY growth	+25%		-1%		+17%	
EBITDA ADJ	97.0	23.8%	78.3	22.6%	355.1	34.1%
YoY growth	+24%		+10%		+18%	

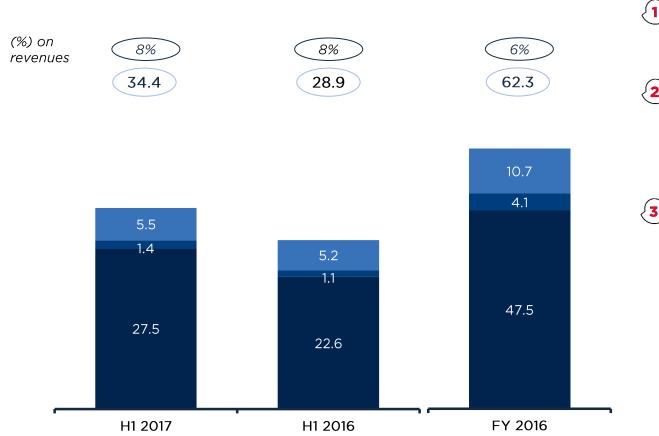
<sup>(\*)</sup> Non-cash costs related to stock options and performance shares plans

<sup>(\*\*)</sup> Net financial result includes FX Gain/(Losses): Eur (2.4)m in H1 2017, Eur (1.4)m in H1 2016, Eur (1.9)m in FY 2016



**NET CAPEX** 

#### **NET CAPEX ANALYSIS (Eur M)**



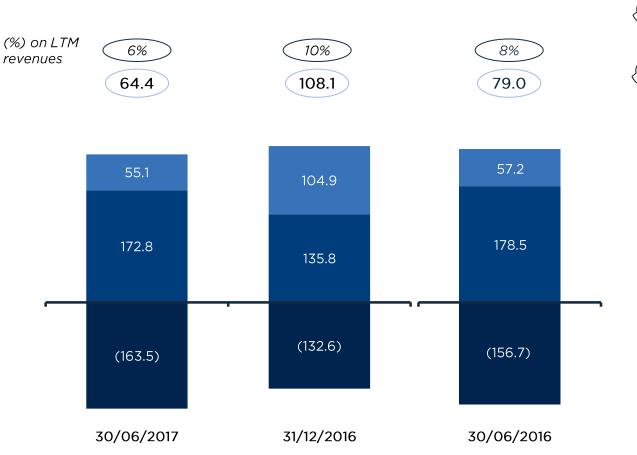
- Consolidated capex rose to Eur 34.4m in H1 2017 equal to 8% of revenues (8% in H1 2016)
- Retail investments accounted for 80% of consolidated capex in the first semester, and are expected to continue to drive investments in H2
- Corporate includes capex to reinforce Moncler's IT platform and investments in production

- Retail
- Wholesale
- Corporate



## **NET WORKING CAPITAL**

#### **NET WORKING CAPITAL ANALYSIS (Eur M)**



- Continued strong control of working capital
- Net working capital decreased to Eur 64.4m at 30 June 2017, equal to 6% of LTM revenues (8% in H1 2016), thanks to more efficient inventories' management and tight credit control

- Accounts payable
- Inventory
- Accounts receivable



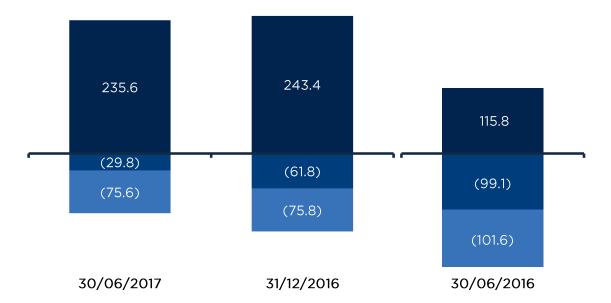
# **NET FINANCIAL POSITION**

#### **NET FINANCIAL POSITION ANALYSIS (Eur M)**

130.2

105.8

(84.9)



- Net financial position was positive at Eur 130.2m at 30 June 2017, compared to Eur 105.8m at 31 December 2016 and to net debt of Eur 84.9m at 30 June 2016
- Moncler generated Eur 39.6m of free cash flow in the half, versus Eur 13.2m in H1 2016
- In the first half, the group paid Eur 45.5m of dividends and recorded a Eur 30.3m positive change in equity, largely due to the excercise of stock options (Eur 41m)
  - Cash and cash equivalents
  - Short-term borrowings, net
  - Long-term borrowings, net



# BALANCE SHEET STATEMENT

	30/06/2017	31/12/2016	30/06/2016
	Eur m	Eur m	Eur m
Intangible Assets	428.2	422.5	421.7
Tangible Assets	124.3	123.9	113.6
Other Non-current Assets/(Liabilities)	24.0	16.4	19.9
Total Non-current Assets	576.5	562.8	555.2
Net Working Capital	64.4	108.1	79.0
Other Current Assets/(Liabilities)	(18.6)	(56.0)	(3.1)
Total Current Assets	45.8	52.1	75.9
Invested Capital	622.3	614.9	631.1
Net Debt/(Net Cash)	(130.2)	(105.8)	84.9
Pension and Other Provisions	17.1	17.1	8.9
Shareholders' Equity	735.4	703.6	537.3
Total Sources	622.3	614.9	631.1



# CASH FLOW STATEMENT

	H1 2017	H1 2016	FY 2016
	Eur m	Eur m	Eur m
EBITDA Adjusted	97.0	78.3	355.1
Change in Net Working Capital	43.7	31.8	2.7
Change in other curr./non-curr. assets/(liabilities)	(45.4)	(48.1)	16.5
Capex, net	(34.4)	(28.9)	(62.3)
Operating Cash Flow	60.9	33.1	312.0
Net financial result	(2.9)	(3.5)	(4.6)
Taxes	(18.4)	(16.4)	(96.8)
Free Cash Flow	39.6	13.2	210.6
Dividends paid	(45.5)	(34.9)	(35.4)
Changes in equity and other changes	30.3	(13.6)	(19.8)
Net Cash Flow	24.4	(35.3)	155.4
Net Financial Position - Beginning of Period	105.8	(49.6)	(49.6)
Net Financial Position - End of Period	130.2	(84.9)	105.8
Change in Net Financial Position	24.4	(35.3)	155.4



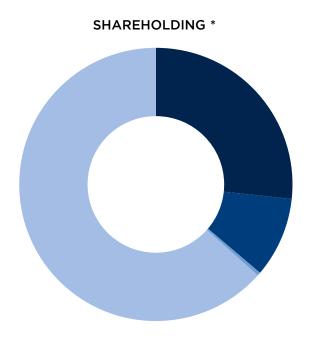


# 2017 QUARTERLY REVENUE BREAKDOWN BY REGION AND CHANNEL

	Q1		YoY growth		Q2		YoY growth		H1		YoY growth	
Eur m	2017	2016	Rep.	ex FX	2017	2016	Rep.	ex FX	2017	2016	Rep.	ex FX
Italy	39.2	36.6	+7%	+7%	19.0	17.5	+9%	+9%	58.2	54.2	+7%	+7%
EMEA (excl. Italy)	82.9	67.7	+22%	+26%	44.5	38.2	+17%	+20%	127.4	105.9	+20%	+24%
Asia & RoW	115.2	99.5	+16%	+12%	44.4	34.4	+29%	+29%	159.6	133.9	+19%	+17%
Americas	38.9	33.5	+16%	+12%	23.5	19.0	+23%	+22%	62.4	52.5	+19%	+16%
Total Revenues	276.2	237.3	+16%	+15%	131.4	109.1	+20%	+21%	407.6	346.5	+18%	+17%

	G	21	YoY	growth	G	22	YoY	growth	H1		YoY	growth
Eur m	2017	2016	Rep.	ex FX	2017	2016	Rep.	ex FX	2017	2016	Rep.	ex FX
Retail	203.9	170.1	+20%	+18%	95.5	75.8	+26%	+27%	299.5	245.9	+22%	+21%
Wholesale	72.3	67.2	+7%	+8%	35.9	33.4	+8%	+9%	108.1	100.6	+8%	+8%
Total Revenues	276.2	237.3	+16%	+15%	131.4	109.1	+20%	+21%	407.6	346.5	+18%	+17%





- 26.3% Ruffini Partecipazioni S.r.l.
- 9.4% ECIP M S.A.
- O.8% Treasury Shares
- 63.5% Market

(\*) Based on 254,230,749 shares

Source: Consob, Moncler Last update: 25 July 2017

# 2017 Upcoming Events

24 October 2017
 9M 2017 Interim Management Statement

#### **Investor Relations Team**

investor.relations@moncler.com

- Paola Durante
   Investor Relations and Strategic Planning Director
   paola.durante@moncler.com
- Anna Rita Trevisan
   Investor Relations Manager
   annarita.trevisan@moncler.com



## **DISCLAIMER**

This presentation is being furnished to you solely for your information and may not be reproduced or redistributed to any other person.

This presentation might contain certain forward-looking statements that reflect the Company's management's current views with respect to future events and financial and operational performance of the Company and its subsidiaries. These forward-looking statements are based on Moncler S.p.A.'s current expectations and projections about future events. Because these forward-looking statements are subject to risks and uncertainties, actual future results or performance may differ materially from those expressed in or implied by these statements due to any number of different factors, many of which are beyond the ability of Moncler S.p.A. to control or estimate. You are cautioned not to place undue reliance on the forward-looking statements contained herein, which are made only as of the date of this presentation. Moncler S.p.A. does not undertake any obligation to publicly release any updates or revisions to any forward-looking statements to reflect events or circumstances after the date of this presentation.

Any reference to past performance or trends or activities of the Moncler Group shall not be taken as a representation or indication that such performance, trends or activities will continue in the future.

This presentation does not constitute an offer to sell or the solicitation of an offer to buy Moncler's securities, nor shall the document form the basis of or be relied on in connection with any contract or investment decision relating thereto, or constitute a recommendation regarding the securities of Moncler.

Moncler's securities referred to in this document have not been and will not be registered under the U.S. Securities Act of 1933 and may not be offered or sold in the United States absent registration or an applicable exemption from registration requirements.

Luciano Santel, the Manager in charge of preparing the corporate accounting documents, declares that, pursuant to art. 154-bis, paragraph 2, of the Legislative Decree no. 58 of February 24, 1998, the accounting information contained herein correspond to document results, books and accounting records.